LAUFEN REF: H230950000001



#### CHARACTERISTICS

Bathtub, drop-in version, sanitary acrylic

Installation structure: Naked Installation type: Drop-in

Material: Acrylic
Shape: Rectangular

Water capacity to overflow (I): 230

#### LAUFEN PRO

# Bathtub, drop-in version

DIMENSIONS COLOURS AND FINISHES

Length 1700 mm.

Width 700 mm. 000 White

Height 460 mm.

OPTIONS

000 - standard option

SPECIFICATION TEXT

Bathtub made of sanitary acrylic of 4-5 mm

Drop-in version, without frame

With aluminium profiles for feet solution LAUFEN,

order no. 29617.0

Charge 000 - without whirl system, withoutwaste and overflow

MOUNTING ACCESSORIES EXCLUDED

Feet solution with standard wall fixing elements,

order no. 29617.0

Waste and overflow, chromed,

order no. 29511.0

Combined water inlet and overflow, chromed

order no. 29511.1

Exclusive anchors and strip clamps

order no. 29553.7

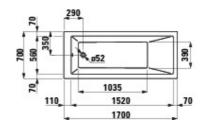
Noise control band, order no. 29555.1

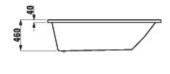
Styrofoam carrier for bathtub, order no. 29552.2

Fixing foam for styrofoam carrier,

order no. 29550.0

## TECHNICAL DRAWINGS





L**Δ**UFEN REF: H230950000001

## COMPATIBLE WITH

Front panel
296134

Side panel, right



L-Panel left 296101



# **LAUFEN PRO**

LAUFEN pro is a comprehensive bathroom range, which offers the ideal solution for every spatial situation and requirement and also reflects the building values of the current generation.

Industrial design is the modern answer to the once revolutionary idea that everyone has a right to enjoy beautiful forms. Good design is now no longer a right reserved for the most affluent customers. Modern methods of industrial production and designers such as Peter Wirz of Vetica, who put optimum manufacturing feasibility at the forefront of their creative processes, make such sanitary ware ranges as LAUFEN pro possible. This does not just benefit the designer, more importantly, it also benefits the customer.

#### INSTALLATION AND USER MANUALS




Technical Fact Sheet



Mounting Instruction



Mounting Instruction



LΔUFEN REF: H230950000001

## Designed by



## PETER WIRZ

"Purposely developed as an affordable designer product, LAUFEN pro was aimed at optimizing ceramic manufacturing processes... I think we managed it very well. LAUFEN pro is a stylish example of how a unique look can be achieved with simple means. We were inspired primarily by two basic forms, the square and the circle. It allowed us to design even such an extensive bathroom ceramics and furniture series like LAUFEN pro with consistency and maximum recognition value."